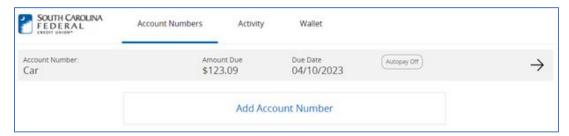


## **How to Make a Payment Online**

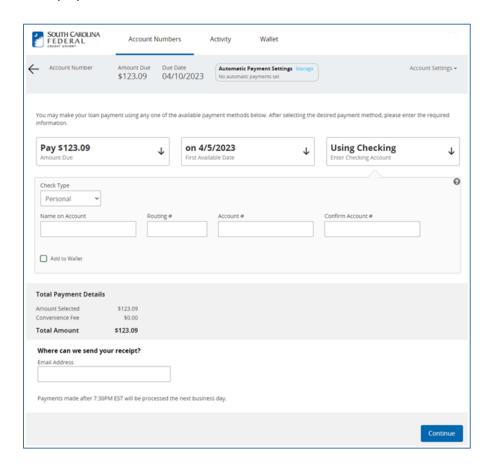
Create a login or login at <a href="https://www.paybill.com/consumer/?ClientId=scfederal">https://www.paybill.com/consumer/?ClientId=scfederal</a>

Add your SC Federal loan account:



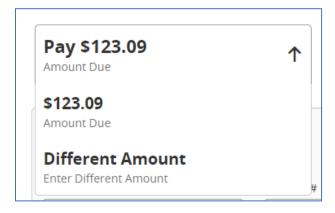
## To make a payment:

- Click Account Numbers
- Click the arrow on the right and you will see the next screen (shown below).
  - o If you have not added your account to your wallet yet, the screen will appear as below.
  - If you have added your external account under Wallet, the Check Type section will not be displayed.





If you want to change the **Amount Due**, click the down arrow and select **Different Amount**.



If you want a different date or different account, click the down arrow and select **Different Date**.

